

# WHO IS UNINSURED?

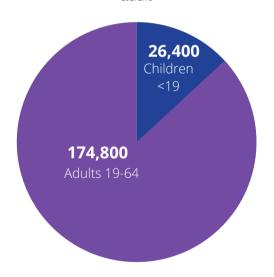
In 2019, approximately 204,500 Connecticut residents did not have health insurance. That's about 5.9% of the total population.

The following <u>data</u> focuses on people under age 64, since nearly all state residents 65 and older are eligible for coverage through Medicare. It is from 2019. 1

### **CHILDREN & ADULTS**

Overall, 3.5% of CT's children are uninsured and 8.3% of nonelderly adults are uninsured.

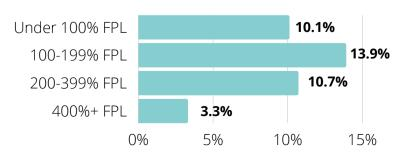
Breakdown of the uninsured by child and adult <sup>2</sup>



### **INCOME**

People just above the poverty level are the most likely to be uninsured.

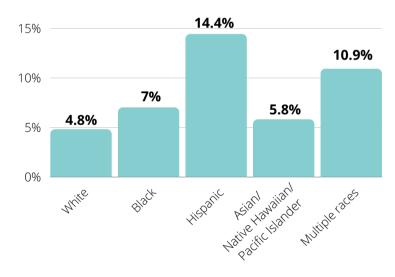
Uninsured rate of nonelderly by income as a percent of the federal poverty level (FPL), 2019 <sup>4</sup>



### RACE/ETHNICITY

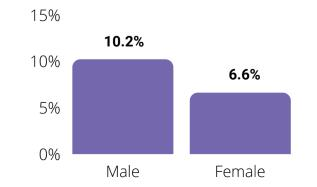
People of color are more likely to be uninsured than white Connecticut residents

Uninsured rate by race/ethnicity, nonelderly, 2019 <sup>3</sup>



**SEX**Men are more likely to be uninsured than women.

Uninsured rate among nonelderly by sex, 2019



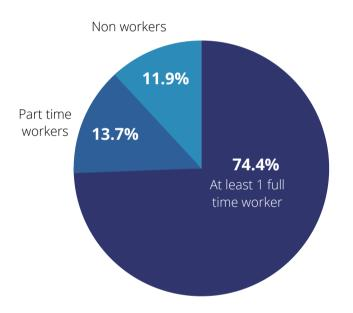


# WHO IS UNINSURED?

### **FAMILY WORK STATUS**

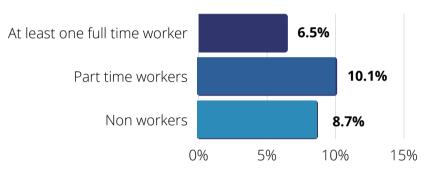
Nearly all of CT's uninsured residents live in families with at least one person who works.

Breakdown of the uninsured by employment status, nonelderly, 2019 <sup>6</sup>



People living in families with part time workers are the most likely to be uninsured.

Uninsured rate by family work status, nonelderly,  $2019^{7}$ 



## **REFERENCES**

- 1 Kaiser Family Foundation, "Health Insurance Coverage of the Total Population," 2019.
- 2 Kaiser Family Foundation, "Uninsured Rates for the Nonelderly by Age," 2019.
- 3 Kaiser Family Foundation, "Uninsured Rates for the Nonelderly by Race/Ethnicity," 2019.
- 4 Kaiser Family Foundation, "Uninsured Rates for the Nonelderly by Federal Poverty Level (FPL)," 2019.
- 5 Kaiser Family Foundation, "Uninsured Rates for Nonelderly Adults by Sex," 2019.
- 6 Kaiser Family Foundation, "Distribution of the Nonelderly Uninsured by Family Work Status," 2019.
- 7 Kaiser Family Foundation, "Uninsured Rates for the Nonelderly by Family Work Status," 2019.